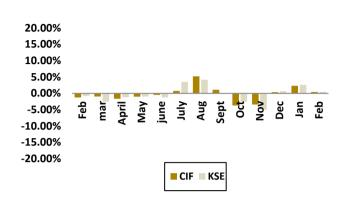
Monthly Fund Performance

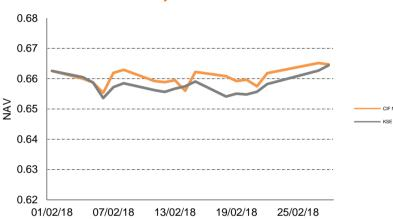
NAV KSE

Feb	Mar	Apr	May	June	July	Aug	Sept	Oct	Nov	Dec	Jan	Feb
1.23%	0.93%	1.66%	1.01%	0.45%	0.78%	5.24%	1.12%	3.69%	-3.42%	0.37%	2.34%	0.44%
0.79%	2.54%	1.20%	0.94%	1.27%	3.5%	4.18%	0.03%	2.51%	-5.03%	0.66%	2.63%	0.49%

NAV vs. KSE monthly performance (Feb 2017–Feb 2018)



CIF NAV vs. adjusted KSE Wtd Index Daily basis -Feb. 2018



Investment Policy

The Fund management team has adopted a seamless, strategic and analytical approach towards enhancing fund returns while controlling risk, through maintaining a well diversified, high alpha, low beta profile to achieve capital appreciation, paying attention to valuation relative to growth, maintaining minimal losses. Extensively analyzing securities and monitoring company changes and rebalancing the fund with socio-economic changes.

Legal Disclaimer

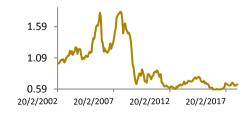
Coast Mutual Funds are not deposits in, or obligations of, and are not guaranteed by any financial institution. Mutual funds are subject to investment risk. The investment return and principal value of an investment in a mutual fund will fluctuate, and an investor's shares when redeemed may be worth more or less than their original cost. Past performance does not guarantee future results.

Monthly Performance of the Fund

Fund	KSE
	Wtd
0.665	
2.79%	3.13%
54.71%	199.88%
8.15%	8.9%
0.48	0.57
0.8958	
	54.71% 8.15% 0.48

Top Five Holdings					
1 – National Bank Of Kuwait					
2 - Kuwait Finance House					
3 – Zain					
4 – Kuwait Cement					
5 – Agility					
Funds Sectors Allocation					
Basic Materials	6.883%				
Industrial	24.427%				
Consumer Goods	0.00%				
Consumer Service	0.00%				
Telecommunication	9.701%				
Banks	30.575%				
Real Estate	7.831%				
Financial Service	4.921%				
Technology	0.893%				
Investments In Local Funds	3.60%				
Unquoted Sector	0.938%				
Cash & Cash Equivalent	10.235%				

Coast Investment Fund NAV - Since Inception





Fund Manager
Coast Investment Co.
Management Fees
1% per annum
Performance
20% above 10% return
Fund Structure
Open-Ended Fund

Inception Date
2002 March
Currency
Kuwaiti Dinar
Minimum Investment
1,000 units
Subscription/Redemption
Up to 2.0%

Subscription/Redemption
Monthly
Custodian:
Gulf Bank
Custodian fees
0.125% per annum
Benchmark
KSE weighted Index

Zawya Code CICCOIN.MF Bloomberg COASTIN:KK Net Assets: 28.534 Million Auditor RSM Albazie&Co.

Fund Summary

