

COAST INVESTMENT FUND



CURRENT NAV KWD 0.894

Fund Objective

The fund Management team has adopted a seamless, strategic and analytical approach towards enhancing fund returns while controlling risk, through maintaining a well-diversified, high alpha, low beta profile to achieve capital appreciation, paying attention to valuation relative to growth, maintaining minimal losses. Extensively analysing securities and monitoring company changes and rebalancing the fund with socio-economic changes.

Monthly

Key	racts	
Fund	nception Date	

30-Nov-2001 Fund Expiry Date 19-Mar-2024 Fund Age - Yrs 21.83 Nominal Unit Value - KWD 1.000 Currency Kuwaiti Dinar

Fund Structure Kuwait Concentrated Open-Ended

Fund Nature Traditional

Management Fees 1.00% Per Annum

Subscription Fees Nil

Valuation/Subscription/Redemption

Custodian & Controller Fee 0.0625% each per annum

Current Capital (Net Assets Value-Bid) KWD 13,445,463

Current Capital (Number of Units) 15,034,322

Cash Dividend Since Inception 55% (Last- 10% in Jun '22)

Bonus Since Inception


Auditors **BDO Al Nisf & Partners**

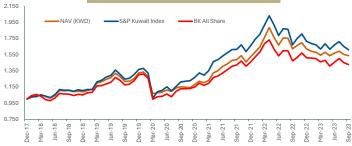
Custodian/Investment Administrator Gulf Bank

BK - The Last Month Overview

Indices Value	30-Sep-23	31-Aug-23	m-o-m %	YTD	Trading Statistics	30-Sep-23	31-Aug-23	m-o-m %	YTD
All Shares	6,886.73	7,005.84	-1.7%	-5.6%	Trading Nomenclat	ure			
Premier	7,520.81	7,695.15	-2.3%	-7.3%	Volume (Mn)	3,408.16	3,700.06	-7.9%	28,470.00
Main	5,717.38	5,692.59	0.4%	2.2%	Value (KWD Mn)	771.88	796.26	-3.1%	7,508.26
Main 50	5,710.09	5,634.15	1.3%	-0.2%	Deals	203,928	226,948	-10.1%	1,719,819

Once again, the premier segment led the blood bath on the street as the Boursa Kuwait closed September-2023 with a monthly decline of 1.7% at 6,886.7 points mainly led by large-cap stocks including Banks (NBK, Boubyan and KFH). On the contrary, the Main 50 Index and the Main Market Index reported monthly gains of 1.3% and 0.4%, respectively. Hit by this drop, the All-Share Index is carrying a loss of 5.6% on a YTD basis, which put the Kuwait Boursa in the worst performer category for the year. Following Kuwait, this year Abu Dhabi (-4.2%), Qatar (-4.0%) and Oman (-3.7%) are carrying a red figure on the YTD performance





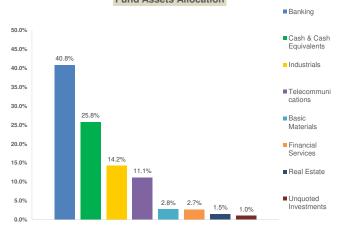
NAV Analytics						
2017	<u>Beta</u>	Sharpe Ratio	Tracking Error	Information Ratio	Std Dev	
Since	0.77	0.26	5.6%	-0.16	0.16	

Monthly Per	rformance					
Month	2019	2020	2021	2022	2023	
January	1.6%	0.8%	3.3%	4.0%	-2.0%	
February	1.5%	-4.4%	-1.4%	3.8%	-0.9%	
March	6.7%	-16.2%	2.2%	7.2%	-2.5%	
April	1.4%	0.9%	7.7%	6.8%	2.6%	
May	2.3%	0.9%	2.1%	-6.3%	-2.9%	
June	1.7%	2.3%	3.9%	-5.6%	2.2%	
July	4.3%	-1.5%	2.2%	5.9%	1.6%	
August	-3.2%	4.0%	3.0%	-0.2%	-2.7%	
September	-4.5%	1.2%	0.6%	-8.3%	-1.1%	
October	0.1%	-0.4%	3.3%	3.1%		
November	2.7%	-0.7%	-5.0%	2.0%		
December	5.5%	3.7%	4.4%	-4.9%		
Annual	21.6%	-10.7%	29.1%	6.3%	-5.7%	
S&P Kuwait	23.8%	-7.2 %	30.9%	3.2%	-6.1%	
Top 5 Holdi	ngs			Wt.		
Kuwait Finance F	louse		13.63%			
National Bank of	Kuwait (KSE)		13.48%			
Agility Public Wa	rehousing Co.		12.41%			
Mobile Telecomr	nunications (Zair	10.96%				
Gulf Bank (KSE)			7.79%			

Perform	Performance Highlights					
		Coast Fund		S&P	All Share	
	Value	0.894	KWD	189.45	6,886.73	
0 -	One month	-1.1%		-2.4%	-1.7%	
Simple Return	YTD	-5.7%		-6.1%	-5.6%	
∞ ∝	Since Dec 17	53.6%		61.0%	42.6%	
CAGR		7.8%		8.6%	6.4%	

CAGR: Compound Annual Growth Rate

Fund Assets Allocation



Annualized Volatility	Fund	Benchmark	
1 Year	9.2%	12.2%	
3 Years	13.6%	14.8%	
5 Years	14.3%	17.7%	
Since 2017	13.7%	16.8%	

Disclaimer: The fund's newsletter is prepared by the Asset Management Division, and all information quoted in this document define the fund manager's present judgments and decisions and are subject to change without any notice. This document does not constitute an offer to anyone, or an advertisement in respect of an offer or a proposal or an invitation to anyone to subscribe to units of the investment fund or purchase any units or securities. Nothing in this document should be taken as an advice and therefore it is not a recommendation to purchase, sell or hold this investment. Past performance is not a reliable guide to future performance. Details of this investment and a full explanation of its characteristics is given in the fund's prospectus.